# ROUND SMALL APERTURE RECESSED DOWN LIGHT

Single lamp, solid state light engine, recessed 2" (50mm) aperture down light. Flood aperture with low brightness parabolic reflector or glass aperture with decorative glass cylinder. General downlighting in medium ceiling heights typically found in residential, commercial and retail applications. Suitable for new construction.

## SPECIFICATIONS

#### HOUSING

Precision die-formed heavy gauge aluminum

#### MOUNTING

Recessed in architectural ceiling

#### ELECTRICAL

- Integral electronic driver with internal short circuit protection
- · 120v-277v primary, compatible with 0-10v dimmers / Available for 120 phase control

#### LAMP

· Xicato LED supplied with fixture

#### SOCKET

Precision CNC machined lampholder assembly

#### LENS

- · Interchangeable reflector provides multiple beam patterns
- · Optional borosilicate lenses available for aperture

#### TRIM

- Spun anodized aluminum reflector cone or decorative glass cylinder
- · ST is flanged trim fully sealed and gasketed. Aperture lens required

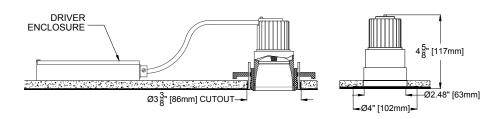
### **FINISH**


- · Aperture trim available in black and white as standard
- Additional colors, RAL palette, custom finishes available ٠

#### LABELS

(If , US tested to UL standards 1598, Damp location, Wet with ST trim,

**IIII** JA8 Approved





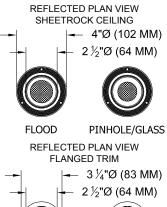
QUANTITY:

JOB:

TYPE:

SIGNATURE:





# **ORDERING INFORMATION**

OOD	P

FL

VINHOLE/GLASS

4500-LEDX-ZH	TRIM	APERTURE	SOURCE / DRIVER	BEAMSPREAD	TRIM FINISH	APERTURE LENS
			1			
Zero Housing 8 = 80CRI • 27 = 2700K • 9 = 98CRI • 30 = 3000K 35 = 3500K 40 = 4000K	FT=Flanged Trim PT=Panel Trim ST=Shower Trim* ZT=Zero Trim *Aperture lens required	<ul> <li>FA = Flood GA = Glass PA = Pinhole</li> <li>California Title 24- JA8 Approved</li> </ul>	<ul> <li>XT8 = 120v-277v, 8W 800lm</li> <li>XT12 = 120v-277v, 12W 1055lm</li> <li>C1 =0-10V dimming, 1%, 120-277v</li> <li>C2 =TRIAC/ELV 2-wire, 1% 120v (Lead/Trail Edge)</li> <li>E1 =EldoLED 0-10V Logarithmic Dim, 0.1%, 120-277v</li> <li>E2 =EldoLED DALI, 0.1%, 120-277v</li> <li>E3 =EldoLED 0-10V Linear Dim, 0.1%, 120-277v</li> <li>E3 =EldoLED 0-10V Linear Dim, 0.1%, 120-277v</li> <li>E4 =Ltrm Hi-lume 1% 2-wr LED driver (120v fwrd phase)</li> <li>LTB =Lutron Hi-lume 1% EcoSys LED driver, 1%, 120-277v, Soft-on, Fade-to-Black</li> </ul>	<b>30</b> = 30 Degrees <b>40</b> = 40 Degrees	CAA = Clear (FA) GAA = Gold (FA) P14 = White BLK=Black PXX = SLI Color XXXX = RAL# CST = Custom	Blank= None 79A= Veiling Acrylic 91A= Solite 93A= Frosted

\*ELDO and Lutron are remote mounted



www.specialtylightingindustries.com 1306 Doris Avenue, Ocean, NJ 07712 USA 800.462.7812 732.517.0800 FAX:732.517.0971 04/20

## 4500-LEDX-ZH