Single lamp, solid state light engine, recessed accent light, nominal 6" (150mm) conical trim with 4" (100mm) aperture and optional glass diffuser. Accent and downlighting in medium to high ceiling heights typically found in residential, commercial and retail applications. Suitable for new construction.

SPECIFICATIONS

HOUSING

· Precision die-formed heavy gauge aluminum

MOUNTING

· Recessed in architectural ceiling

ELECTRICAL

· Integral dimmable electronic driver with internal short circuit protection

LAMP

· Citizen LED supplied with fixture

SOCKET

Precision aluminum yoke with CNC machined lampholder assembly

I FNS

- · Interchangeable reflector provides multiple beam patterns
- · Optional borosilicate lenses available for aperture

TRIM


- · Diecast conical shield with flanged or flangless ceiling collar
- ST is flanged trim fully sealed and gasketed. Aperture lens required


FINISH

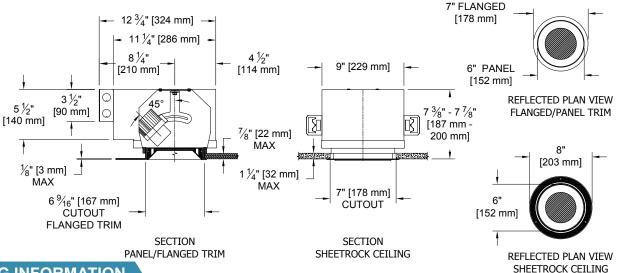
- · Black powder paint housing
- · Aperture trim available in black and white as standard
- Solid wood, additional colors, RAL palette, custom finishes available

LABELS

US tested to UL standards 1598, Damp location, Wet with ST trim







ORDERING INFORMATION

Hanger bars sold separately

1021-LEDZ-UH	TRIM	SOURCE / DRIVER	BEAMSPREAD	TRIM FINISH	APERTURE LENS
		1			
Universal Housing 9 = 90+CRI	FT=Flanged Trim PT=Panel Trim** ST=Shower Trim* ZT=Zero Trim **WXX Only *Aperture lens required	CZ14=120-277v, 14W 1100Im CZ20=120-277v, 20W 2265Im CZ28=120-277v, 28W 3000Im C1=0-10V dimming, 1%, 120-277v C2=TRIAC/ELV 2-wire, 1% 120v (Lead/Trail Edge) E1=EldoLED 0-10V Logarithmic Dim, 0.1%, 120-277v E2=EldoLED 0AL) 0.1%, 120-277v E3=EldoLED 0-10V Linear Dim, 0.1%, 120-277v L2=Ltm Hi-lume 1% 2-wr LED driver (120v fwrd phase) LTB =Lutron Hi-lume 1% EcoSys LED driver, 1%, 120-277v, Soft-on, Fade-to-Black LTP=Lutron Hi-lume Premier 0.1%, Fade-to-Black digital Ecosystem, 120-277v (PEQ0)	15 = 15 Degrees 24 = 24 Degrees 38 = 38 Degrees 60 = 60 Degrees	P14 = White BLK=Black PXX = SLI Color WXX = Wood XXXX = RAL # CST = Custom	Blank= None 90A = Clear 91A = Solite 92A = Supertex 93A = Frosted

