Multi-lamp, solid state light engine, recessed accent light, nominal 4" square trim with 2" (50mm) aperture and optional glass diffuser. Accent and downlighting in low to medium ceiling heights typically found in residential, commercial and retail applications. Suitable for new or existing construction in sheetrock ceilings.

# **SPECIFICATIONS**

## **HOUSING**

· Precision die-formed heavy gauge aluminum

#### MOUNTING

· Install from below in sheetrock ceiling

## **ELECTRICAL**

· Integral dimmable electronic driver with internal short circuit protection

## LAMP

(2) AmbientDim<sup>™</sup> LEDs supplied with fixture

#### SOCKET

• Precision aluminum yoke with CNC machined lampholder assembly

#### **LENS**

- · Interchangeable reflector provides multiple beam patterns
- · Optional borosilicate lenses available for aperture

#### TRIM

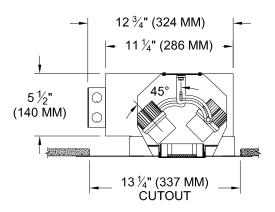
- Flanged or flangeless 1 piece die-cast aluminum square plate with 2" square aperture
- · ST is flanged trim fully sealed and gasketed. Aperture lens required

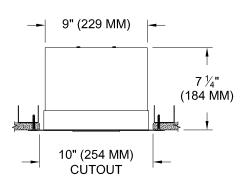
#### **FINISH**


- · Black powder paint housing
- · Aperture trim available in black and white as standard
- · Solid wood, additional colors, RAL palette, custom finishes available

#### **LABELS**


• (B), US tested to UL standards 1598, Damp location, Wet with ST trim

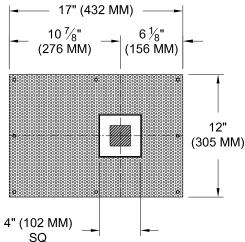






# <u> AmbientDim</u>™





# ORDERING INFORMATION

1012M-2LED-AD-PH	TRIM	SOURCE / DRIVER	BEAMSPREAD	TRIM FINISH	APERTURE LENS
		AD14 /			
Plaster Housing Ambient Dimming LED *CCT Max 3000K-1900K	FT=Flanged Trim ST=Shower Trim* ZT=Zero Trim *Aperture lens required		15 = 15 Degrees 24 = 24 Degrees 38 = 38 Degrees 60 = 60 Degrees	P14 = White BLK=Black PXX = SLI Color WXX = Wood XXXX = RAL # CST = Custom	Blank= None 90A = Clear 91A = Solite 92A = Supertex 93A = Frosted

Lutron Only- 2 circuit box required / Request separate cutsheet

