REGRESSED SQUARE ADJUSTABLE ACCENT LIGHTS

1009Q-4MDL-LEDZ-UH

Quad lamps, solid state light engine, recessed accent lights with (4) 4"(102mm) square trim with 2"(50mm) aperture and optional glass diffuser. Accent and downlighting in low to medium ceiling heights typically found in residential, commercial and retail applications. Suitable for new construction.

SPECIFICATIONS

HOUSING

· Precision die-formed heavy gauge aluminum

MOUNTING

· Recessed in architectural ceiling

ELECTRICAL

· Integral dimmable electronic driver with internal short circuit protection

LAMP

· (4) Citizen LED supplied with fixture

SOCKET

· Precision die-formed aluminum yoke with CNC machined lampholder assembly

LENS

- · Interchangeable reflector provides multiple beam patterns
- · Optional borosilicate lenses available for lampholder and aperture

I IZIIVI


· Flanged, one piece die-cast aluminum 4 square pyramidal shields

FINISH

- · Black powder paint housing
- · Aperture trim available in white as standard

LABELS


• 🐧 , US tested to UL standards 1598, Damp location

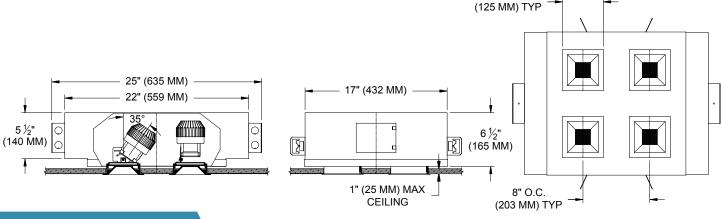


JOB:

5" SQ

SPECIFIER:





ORDERING INFORMATION

1009Q-4MDL-LEDZ-UH	TRIM	SOURCE / DRIVER	BEAMSPREAD	TRIM FINISH	APERTURE LENS
	FT	1		P14	
Quad Lamps Universal Housing 9 = 90+CRI 27 = 2700K 30 = 3000K 35 = 3500K 40 = 4000K	FT=Flanged Trim	CZ14 =120-277v, 14W 1100lm CZ20 =120-277v, 20W 1650lm	15 = 15 Degrees 24 = 24 Degrees 38 = 38 Degrees 60 = 60 Degrees	P14 = White	91A = Solite 93A = Frosted
		\$1 =0-10V dimming, 1%, 120-277V T1 =TRIAC/ELV 2-wire, 3% 120v (Lead/Trail Edge) E1 =EldoLED 0-10V Logarithmic Dim, 0.1%, 120-277V E2 =EldoLED DALI, 0.1%, 120-277V E3 =EldoLED 0-10V Linear Dim, 0.1%, 120-277V L2 =Ltm Hi-lume 1% 2-wr LED driver (120v fwrd phase) L3 =Lutron Hi-lume 1% 3-wire/EcoSystem, 120-277V LTB =Lutron Hi-lume 1% EcoSys LED driver, 1%, 120-277v, Soft-on, Fade-to-Black			



Patent Pending. These specifications subject to change without notice.