REGRESSED SQUARE APERTURE ADJUSTABLE ACCENT LIGHT

Multi-lamp, solid state light engine, recessed accent light, nominal 4" square trim with 2" (50mm) aperture and optional glass diffuser. Accent and downlighting in low to medium ceiling heights typically found in residential, commercial and retail applications. Suitable for new or existing construction in sheetrock ceilings. AmbientDim™ provides Superior CRI at all dimming levels.

SPECIFICATIONS

HOUSING

· Precision die-formed heavy gauge aluminum

☆ Airtight construction suitable for direct contact with insulation

MOUNTING

· Install from below in sheetrock ceiling

ELECTRICAL

· Integral dimmable electronic driver with internal short circuit protection

.

. (2) AmbientDim™ LEDs supplied with fixture

SOCKET

· Precision aluminum yoke with CNC machined lampholder assembly

LENS

- · Interchangeable reflector provides multiple beam patterns
- · Optional borosilicate lenses available for aperture

TRIN

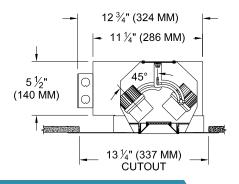
- Flanged or flangeless, one piece die-cast aluminum pyramidal shield
- ST is flanged trim fully sealed and gasketed. Aperture lens required

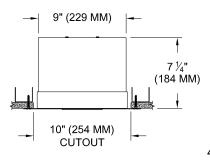
FINISH

- · Black powder paint housing
- · Aperture trim available in black and white as standard
- · Solid wood, additional colors, RAL palette, custom finishes available

LABELS


• Standards 1598, Damp location, Wet with ST trim, IC/Airtight, Chicago Plenum

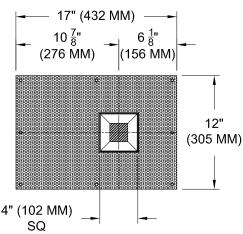




JOB: SPECIFIER: TYPE: QUANTITY: SIGNATURE:

<u>AmbientDim</u>™





ORDERING INFORMATION

1009M-2LED-AD-APH	TRIM	SOURCE / DRIVER	BEAMSPREAD	TRIM FINISH	APERTURE LENS	ACCESSORIES
		AD14 /				
Airtight Plaster Housing Ambient Dimming LED *CCT Max 3000K-1900K	FT=Flanged Trim ST=Shower Trim* ZT=Zero Trim *Aperture lens required	AD14=350ma, 14.5W, 1000lm S1 =0-10V dimming, 1%, 120-277v T1 =TRIAC/ELV 2-wire, 3% 120v (Lead/Trail Edge) E1 =EldoLED 0-10V Logarithmic Dim, 0.1%, 120-277v E2 =EldoLED DALI, 0.1%, 120-277v E3 =EldoLED 0-10V Linear Dim, 0.1%, 120-277v L2 =Ltrn Hi-lume 1% 2-wr LED driver (120v fwrd phase) L3 =Lutron Hi-lume 1% 3-wire/EcoSystem, 120-277v LTB =Lutron Hi-lume 1% EcoSys LED driver, 1%, 120-277v, Soft-on, Fade-to-Black	15 = 15 Degrees 24 = 24 Degrees 38 = 38 Degrees 60 = 60 Degrees	P14 = White BLK=Black PXX = SLI Color WXX = Wood XXXX = RAL # CST = Custom	Blank= None 90A = Clear 91A = Solite 92A = Supertex 93A = Frosted	CP =Chicago Plenum



Patent Pending. These specifications subject to change without notice.