# REGRESSED SQUARE APERTURE ADJUSTABLE ACCENT LIGHT

Single lamp, solid state light engine, recessed accent light, nominal 4" square trim with 2" (50mm) aperture and optional glass diffuser. Accent and downlighting in low to medium ceiling heights typically found in residential, commercial and retail applications. Suitable for new or existing construction in sheetrock ceilings. AmbientDim™ provides Superior CRI at all dimming levels.

## **SPECIFICATIONS**

## **HOUSING**

· Precision die-formed heavy gauge aluminum

## **MOUNTING**

· Install from below into sheetrock ceiling

## **ELECTRICAL**

· Integral dimmable electronic driver with internal short circuit protection

#### LAMP

AmbientDim<sup>™</sup> LED supplied with fixture

### SOCKET

Precision die-formed aluminum yoke with CNC machined lampholder assembly

#### LENS

- Interchangeable reflector provides multiple beam patterns
- · Optional borosilicate lenses available for aperture

#### TRIM

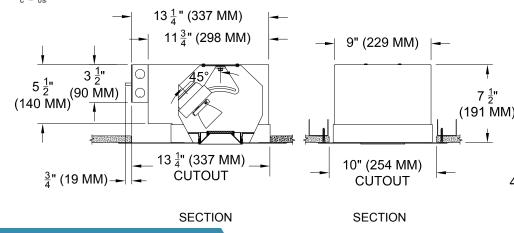
- Flanged or flangeless, one piece die-cast aluminum pyramidal shield
- ST is flanged trim fully sealed and gasketed. Aperture lens required


## **FINISH**

- · Black powder paint housing
- · Aperture trim available in black and white as standard
- · Additional standard colors, RAL palette, custom finishes available


## **LABELS**

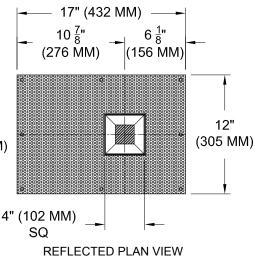
• ① , US tested to UL standards 1598, Damp location, Wet with ST trim





# AmbientDim™





# **ORDERING INFORMATION**

1009-LED-AD-PH	TRIM	SOURCE / DRIVER	BEAMSPREAD	TRIM FINISH	APERTURE LENS
		AD14 /			
Plaster Housing Ambient Dimming LED *CCT Max 3000K-1900K	FT=Flanged Trim ST=Shower Trim* ZT=Zero Trim *Aperture lens required		15 = 15 Degrees 24 = 24 Degrees 38 = 38 Degrees 60 = 60 Degrees	P14 = White BLK=Black PXX = SLI Color WXX = Wood XXXX = RAL # CST = Custom	Blank= None 90A = Clear 91A = Solite 92A = Supertex 93A = Frosted

