Single lamp, solid state light engine, recessed accent light with nominal 6" (152mm) square aperture. Accent and downlighting in low to medium ceiling heights typically found in residential, commercial and retail applications. Suitable for new or existing construction in sheetrock ceilings.

# **SPECIFICATIONS**

# HOUSING

- Extruded aluminum with bolt on end plates and integral plaster flange
- ☆ Airtight construction suitable for direct contact with insulation

### MOUNTING

· Install from below in sheetrock ceiling

# **ELECTRICAL**

· Integral dimmable electronic driver with internal short circuit protection

# LAMP

· Xicato LED supplied with fixture

# SOCKET

· Precision aluminum yoke with CNC machined lampholder assembly

### IFNS

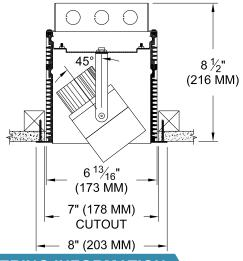
· Solite, Supertex, Frosted, Opal available. For more options, consult factory

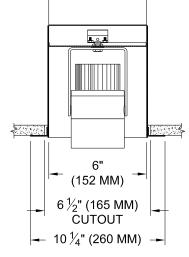
# **FINISH**

- · Powder paint on all surfaces in black and white as standard
- · Additional colors and RAL palette available
- · Consult factory for custom finishes

# **LABELS**

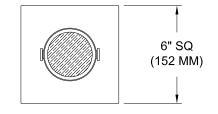
• (I), US tested to UL standards 1598, Damp location, IC/Airtight





# JOB: SPECIFIER: TYPE: QUANTITY: SIGNATURE:





# **ORDERING INFORMATION**

1005-LEDX-APH	SOURCE / DRIVER	BEAMSPREAD	FINISH	LAMP LENS	ACCESSORIES
	I				
Airtight Plaster Housing 8 = 80CRI 27 = 2700K 9 = 98CRI 30 = 3000K 35 = 3500K 40 = 4000K	XT8 = 120v-277v, 8W 800lm  XT12 = 120v-277v, 12W 1055lm  XT17 = 120v-277v, 17W 1400lm  XT26 = 120v-277v, 26W 2000lm  S1 =0-10V dimming, 1%, 120-277v  T1 =TRIAC/ELV 2-wire, 3% 120v (Lead/Trail Edge)  E1 =EldoLED 0-10V Logarithmic Dim, 0.1%, 120-277v  E2 =EldoLED DALI, 0.1%, 120-277v  E3 =EldoLED 0-10V Linear Dim, 0.1%, 120-277v  L2 =Ltrn Hi-lume 1% 2-wr LED driver (120v fwrd phase)  L3 =Lutron Hi-lume 1% 5-wire/EcoSystem, 120-277v  LTB =Lutron Hi-lume 1% EcoSys LED driver, 1%,  120-277v, Soft-on, Fade-to-Black	20 = 20 Degrees 30 = 30 Degrees 40 = 40 Degrees	P14 = White BLK=Black ANA = Clear Aluminum XXXX = RAL# CST = Custom	Blank= None 79A = Veiling Acrylic 91A = Solite 93A = Frosted	97L = Black Hexcell

SpecialtyLighting
INDUSTRIES

Patent Pending. These specifications subject to change without notice.